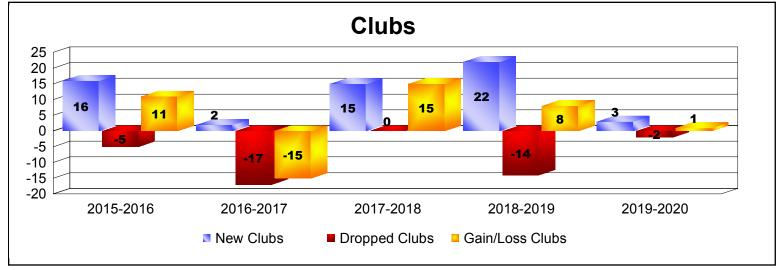
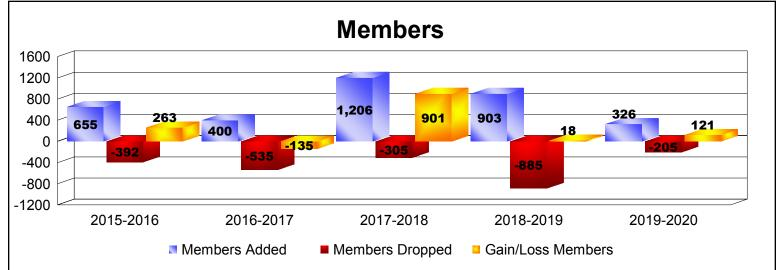
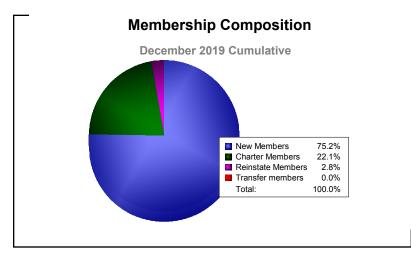
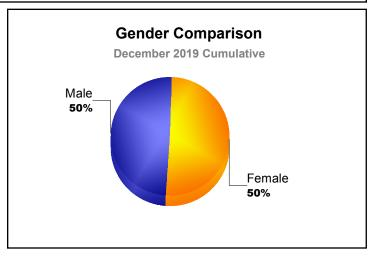
District 301A2 As of December 2019 Cumulative

| Year | New Clubs | Dropped Clubs | Gain/ Loss Clubs | New Members | Charter Members | Reinstate Members | Transfer Members | Total Member Added | Total Members Dropped | Gain/ Loss Members |
|-----------|--------------|------------------|------------------------|----------------|--------------------|----------------------|---------------------|--------------------------|-----------------------------|--------------------------|
| 2015-2016 | 16 | -5 | 11 | 267 | 370 | 15 | 3 | 655 | -392 | 263 |
| 2016-2017 | 2 | -17 | -15 | 317 | 70 | 12 | 1 | 400 | -535 | -135 |
| 2017-2018 | 15 | 0 | 15 | 541 | 639 | 24 | 2 | 1206 | -305 | 901 |
| 2018-2019 | 22 | -14 | 8 | 368 | 511 | 23 | 1 | 903 | -885 | 18 |
| 2019-2020 | 3 | -2 | 1 | 245 | 72 | 9 | 0 | 326 | -205 | 121 |
| Average | 12 | -8 | 4 | 348 | 332 | 17 | 1 | 698 | -464 | 234 |









MBR0065 Page 1 of 1 1/6/2020 4:33:00AM